JULY 1, 2001 CENSUS OF ODRC INSTITUTIONAL POPULATION,
DEMOGRAPHIC AND OFFENSE SUMMARY

GENDER: MALE = 42,212 (93.9%) FEMALE = 2,750 (6.1%) TOTAL = 44,962 (100.0%)

OHIO COUNTIES WITH THE HIGHEST NUMBER OF COMMITTED INMATES	MALE		FEMALE		TOTAL	
	N	%	N	%	N	%
CUYAHOGA	8,975	21.26	627	22.80	9,602	21.36
FRANKLIN	4,451	10.54	295	10.73	4,746	10.56
HAMILTON	4,314	10.22	252	9.16	4,566	10.16
LUCAS	2,175	5.15	115	4.18	2,290	5.09
MONTGOMERY	2,468	5.85	158	5.75	2,626	5.84
SUMMIT	2,368	5.61	172	6.25	2,540	5.65
ALL OTHERS	17,461	41.37	1,131	41.13	18,592	41.35
ALL INCARCERATED OFFENDERS	42,212	100.00	2,750	100.00	44,962	100.00

RACE/ETHNICITY OF INCARCERATED OFFENDERS	MALE		FEMALE		TOTAL	
	N	%	N	%	N	%
BLACK	21,703	51.41	1,357	49.35	23,060	51.29
WHITE	19,450	46.08	1,350	49.09	20,800	46.26
HISPANIC	820	1.94	37	1.35	857	1.91
WHITE HISPANIC	653	1.55	30	1.09	683	1.52
BLACK HISPANIC	167	0.40	7	0.25	174	0.39
NATIVE AMERICAN	79	0.19	3	0.11	82	0.18
ASIAN	44	0.10	3	0.11	47	0.10
OTHER	116	0.27	0	0.00	116	0.26
ALL INCARCERATED OFFENDERS	42,212	100.00	2,750	100.00	44,962	100.00

AGE OF INCARCERATED OFFENDERS	MALE		FEMALE		TOTAL	
	N	%	N	%	N	%
15-19	1,029	2.44	44	1.60	1,073	2.39
20-24	7,507	17.79	384	13.96	7,891	17.55
25-29	7,399	17.53	446	16.22	7,845	17.45
30-34	6,684	15.84	529	19.24	7,213	16.05
35-39	6,142	14.55	527	19.16	6,669	14.84
40-44	5,648	13.38	401	14.58	6,049	13.46
45-49	3,574	8.47	218	7.93	3,792	8.44
50-54	2,132	5.05	111	4.04	2,243	4.99
55-59	1,020	2.42	52	1.89	1,072	2.38
60 AND OVER	1,067	2.53	38	1.38	1,105	2.46
ALL INCARCERATED OFFENDERS	42,202	100.00	2,750	100.00	44,952	100.00
Missing=10						
MEAN AGE	34.77		34.92		34.78	
MEDIAN AGE	33.00		34.00		33.00	

MOST SERIOUS COMMITMENT OFFENSE TYPE	MALE		FEMALE		TOTAL	
	N	%	N	%	N	%
CRIMES AGAINST PERSONS (EXCLUDING SEX OFFENSES)	20,001	47.38	1,247	45.35	21,248	47.26
SEX OFFENSES	7,596	17.99	102	3.71	7,698	17.12
BURGLARY OFFENSES	4,794	11.36	201	7.31	4,995	11.11
MISCELLANEOUS PROPERTY OFFENSES	2,260	5.35	328	11.93	2,588	5.76
DRUG OFFENSES	5,182	12.28	568	20.65	5,750	12.79
MOTOR VEHICLE OFFENSES	101	0.24	3	0.11	104	0.23
FRAUD OFFENSES	330	0.78	149	5.42	479	1.07
FIREARM OFFENSES	673	1.59	34	1.24	707	1.57
OFFENSES AGAINST JUSTICE/PUBLIC ADMINISTRATION	1,267	3.00	117	4.25	1,384	3.08
OTHER FELONY OFFENSES	8	0.02	1	0.04	9	0.02
ALL INCARCERATED OFFENDERS	42,212	100.00	2,750	100.00	44,962	100.00

OHIO DEPARTMENT OF REHABILITATION AND CORRECTION
JULY 1, 2001 INSTITUTIONAL CENSUS

NUMBER OF INCARCERATED OFFENDERS BY COUNTY OF COMMITMENT ON JULY 1, 2001

OHIOCOUNTY	PRE-SB2 MALE		POST-SB2 MALE		PRE-SB2 FEMALE		POST-SB2 FEMALE		COUNTY TOTAL	PERCENT OF TOTAL
	N	%	N	%	N	%	N	%		
ADAMS	35	0.08	37	0.08	1	0.00	1	0.00	74	0.16
ALLEN	208	0.46	236	0.52	12	0.03	10	0.02	466	1.04
ASHLAND	59	0.13	75	0.17	2	0.00	11	0.02	147	0.33
ASHTABULA	114	0.25	121	0.27	6	0.01	3	0.01	244	0.54
ATHENS	75	0.17	63	0.14	3	0.01	8	0.02	149	0.33
AUGLAIZE	72	0.16	99	0.22	2	0.00	7	0.02	180	0.40
BELMONT	55	0.12	80	0.18	3	0.01	5	0.01	143	0.32
BROWN	31	0.07	43	0.10	2	0.00	5	0.01	81	0.18
BUTLER	355	0.79	519	1.15	9	0.02	52	0.12	935	2.08
CARROLL	15	0.03	36	0.08	2	0.00	1	0.00	54	0.12
CHAMPAIGN	31	0.07	80	0.18	0	0.00	4	0.01	115	0.26
CLARK	276	0.61	389	0.87	10	0.02	28	0.06	703	1.56
CLERMONT	204	0.45	277	0.62	12	0.03	18	0.04	511	1.14
CLINTON	40	0.09	57	0.13	1	0.00	3	0.01	101	0.22
COLUMBIANA	97	0.22	109	0.24	4	0.01	4	0.01	214	0.48
COSHOCTON	45	0.10	42	0.09	2	0.00	5	0.01	94	0.21
CRAWFORD	33	0.07	70	0.16	1	0.00	0	0.00	104	0.23
CUYAHOGA	4,246	9.44	4,729	10.52	156	0.35	471	1.05	9,602	21.36
DARKE	38	0.08	60	0.13	2	0.00	0	0.00	100	0.22
DEFIANCE	79	0.18	131	0.29	3	0.01	15	0.03	228	0.51
DELAWARE	85	0.19	97	0.22	2	0.00	8	0.02	192	0.43
ERIE	127	0.28	224	0.50	8	0.02	17	0.04	376	0.84
FAIRFIELD	76	0.17	125	0.28	1	0.00	13	0.03	215	0.48
FAYETTE	34	0.08	48	0.11	2	0.00	3	0.01	87	0.19
FRANKLIN	2,084	4.64	2,367	5.26	82	0.18	213	0.47	4,746	10.56
FULTON	37	0.08	49	0.11	0	0.00	4	0.01	90	0.20
GALLIA	25	0.06	29	0.06	0	0.00	2	0.00	56	0.12
GEAUGA	37	0.08	34	0.08	3	0.01	1	0.00	75	0.17
GREENE	126	0.28	270	0.60	4	0.01	30	0.07	430	0.96
GUERNSEY	35	0.08	65	0.14	0	0.00	2	0.00	102	0.23
HAMILTON	1,965	4.37	2,349	5.22	80	0.18	172	0.38	4,566	10.16
HANCOCK	71	0.16	138	0.31	3	0.01	13	0.03	225	0.50
HARDIN	31	0.07	15	0.03	4	0.01	2	0.00	52	0.12
HARRISON	9	0.02	21	0.05	0	0.00	0	0.00	30	0.07
HENRY	35	0.08	56	0.12	0	0.00	4	0.01	95	0.21
HIGHLAND	45	0.10	47	0.10	1	0.00	6	0.01	99	0.22
HOCKING	25	0.06	44	0.10	0	0.00	4	0.01	73	0.16
HOLMES	26	0.06	38	0.08	0	0.00	3	0.01	67	0.15
HURON	52	0.12	69	0.15	1	0.00	3	0.01	125	0.28
JACKSON	31	0.07	30	0.07	1	0.00	0	0.00	62	0.14
JEFFERSON	83	0.18	84	0.19	4	0.01	13	0.03	184	0.41
KNOX	63	0.14	45	0.10	3	0.01	5	0.01	116	0.26
LAKE	194	0.43	308	0.69	13	0.03	29	0.06	544	1.21
LAWRENCE	84	0.19	72	0.16	5	0.01	7	0.02	168	0.37
LICKING	194	0.43	244	0.54	6	0.01	19	0.04	463	1.03
LOGAN	53	0.12	83	0.18	0	0.00	6	0.01	142	0.32
LORAIN	810	1.80	670	1.49	43	0.10	57	0.13	1,580	3.51
LUCAS	1,031	2.29	1,144	2.54	49	0.11	66	0.15	2,290	5.09
MADISON	40	0.09	45	0.10	3	0.01	4	0.01	92	0.20
MAHONING	453	1.01	307	0.68	24	0.05	18	0.04	802	1.78
MARION	77	0.17	152	0.34	3	0.01	18	0.04	250	0.56
MEDINA	133	0.30	143	0.32	5	0.01	16	0.04	297	0.66
MEIGS	20	0.04	32	0.07	0	0.00	2	0.00	54	0.12

NUMBER OF INCARCERATED OFFENDERS BY COUNTY OF COMMITMENT ON JULY 1, 2001 (continued)										
OHIO COUNTY	PRE-SB2 MALE		POST-SB2 MALE		PRE-SB2 FEMALE		POST-SB2 FEMALE		COUNTY TOTAL	PERCENT OF TOTAL
	N	%	N	%	N	%	N	%		
MERCER	20	0.04	37	0.08	0	0.00	2	0.00	59	0.13
MIAMI	97	0.22	179	0.40	4	0.01	20	0.04	300	0.67
MONROE	12	0.03	20	0.04	0	0.00	1	0.00	33	0.07
MONTGOMERY	1,234	2.74	1,234	2.74	56	0.12	102	0.23	2,626	5.84
MORGAN	12	0.03	16	0.04	2	0.00	1	0.00	31	0.07
MORROW	31	0.07	29	0.06	1	0.00	0	0.00	61	0.14
MUSKINGUM	83	0.18	166	0.37	4	0.01	22	0.05	275	0.61
NOBLE	4	0.01	13	0.03	0	0.00	1	0.00	18	0.04
OTTAWA	21	0.05	41	0.09	2	0.00	4	0.01	68	0.15
PAULDING	20	0.04	39	0.09	0	0.00	1	0.00	60	0.13
PERRY	26	0.06	55	0.12	2	0.00	5	0.01	88	0.20
PICKAWAY	57	0.13	97	0.22	4	0.01	5	0.01	163	0.36
PIKE	15	0.03	20	0.04	2	0.00	1	0.00	38	0.08
PORTAGE	123	0.27	145	0.32	3	0.01	9	0.02	280	0.62
PREBLE	27	0.06	54	0.12	0	0.00	2	0.00	83	0.18
PUTNAM	17	0.04	37	0.08	0	0.00	2	0.00	56	0.12
RICHLAND	229	0.51	274	0.61	11	0.02	22	0.05	536	1.19
ROSS	91	0.20	91	0.20	5	0.01	13	0.03	200	0.44
SANDUSKY	70	0.16	122	0.27	4	0.01	10	0.02	206	0.46
SCIOTO	129	0.29	212	0.47	4	0.01	28	0.06	373	0.83
SENECA	80	0.18	118	0.26	2	0.00	6	0.01	206	0.46
SHELBY	30	0.07	100	0.22	0	0.00	13	0.03	143	0.32
STARK	562	1.25	904	2.01	24	0.05	84	0.19	1,574	3.50
SUMMIT	965	2.15	1,403	3.12	46	0.10	126	0.28	2,540	5.65
TRUMBULL	324	0.72	258	0.57	11	0.02	14	0.03	607	1.35
TUSCARAWAS	87	0.19	92	0.20	1	0.00	4	0.01	184	0.41
UNION	39	0.09	52	0.12	5	0.01	7	0.02	103	0.23
VAN WERT	29	0.06	45	0.10	1	0.00	1	0.00	76	0.17
VINTON	10	0.02	26	0.06	1	0.00	2	0.00	39	0.09
WARREN	119	0.26	151	0.34	2	0.00	18	0.04	290	0.64
WASHINGTON	60	0.13	83	0.18	2	0.00	8	0.02	153	0.34
WAYNE	84	0.19	98	0.22	3	0.01	7	0.02	192	0.43
WILLIAMS	28	0.06	72	0.16	0	0.00	2	0.00	102	0.23
WOOD	84	0.19	64	0.14	2	0.00	6	0.01	156	0.35
WYANDOT	16	0.04	31	0.07	0	0.00	3	0.01	50	0.11
OUT OF STATE	3	0.01	0	0.00	0	0.00	0	0.00	3	0.01
TOTAL	19,137	42.56	23,075	51.32	787	1.75	1,963	4.37	44,962	100.00

Figure 1. Counties With Largest Proportion of Inmates

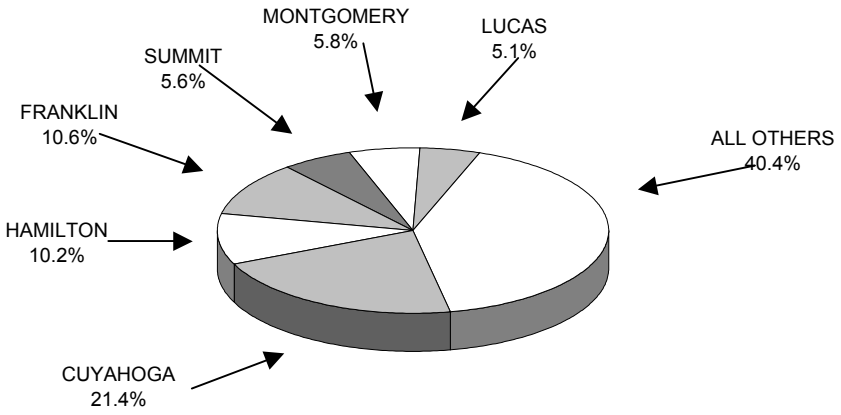

NUMBER OF INCARCERATED OFFENDERS BY RACE/ETHNICITY ON JULY 1, 2001										
RACE/ETHNICITY	PRE-SB2 MALE		POST-SB2 MALE		PRE-SB2 FEMALE		POST-SB2 FEMALE		GROUP TOTAL	PERCENT OF TOTAL
	N	%	N	%	N	%	N	%		
BLACK	9,755	50.97	11,948	51.78	393	49.94	964	49.11	23,060	51.29
WHITE	8,873	46.37	10,577	45.84	382	48.54	968	49.31	20,800	46.26
HISPANIC	351	1.83	469	2.03	11	1.40	26	1.32	857	1.91
WHITE HISPANIC	283	1.48	370	1.60	8	1.02	22	1.12	683	1.52
BLACK HISPANIC	68	0.36	99	0.43	3	0.38	4	0.20	174	0.39
NATIVE AMERICAN	61	0.32	18	0.08	1	0.13	2	0.10	82	0.18
ASIAN	26	0.14	18	0.08	0	0.00	3	0.15	47	0.10
OTHER*	71	0.37	45	0.20	0	0.00	0	0.00	116	0.26
TOTAL	19,137	100.00	23,075	100.00	787	100.00	1,963	100.00	44,962	100.00

* INCLUDES HISPANICS OF UNSPECIFIED RACIAL ORIGIN.

Figure 2. Commitment by Race/Ethnicity

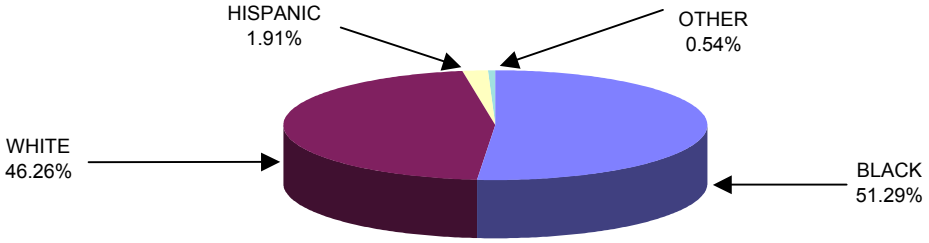

NUMBER OF INCARCERATED OFFENDERS BY AGE ON JULY 1, 2001										
INMATE AGE	PRE-SB2 MALE		POST-SB2 MALE		PRE-SB2 FEMALE		POST-SB2 FEMALE		AGE TOTAL	PERCENT OF TOTAL
	N	%	N	%	N	%	N	%		
15	0	0.00	0	0.00	0	0.00	1	0.05	1	0.00
16	0	0.00	16	0.07	0	0.00	0	0.00	16	0.04
17	0	0.00	61	0.26	0	0.00	0	0.00	61	0.14
18	0	0.00	226	0.98	0	0.00	6	0.31	232	0.52
19	0	0.00	726	3.15	0	0.00	37	1.88	763	1.70
20	8	0.04	1,199	5.20	0	0.00	67	3.41	1,274	2.83
21 - 24	932	4.87	5,368	23.26	24	3.05	293	14.93	6,617	14.72
25 - 29	3,163	16.54	4,236	18.36	120	15.25	326	16.61	7,845	17.45
30 - 34	3,233	16.90	3,451	14.96	138	17.53	391	19.92	7,213	16.05
35 - 39	3,296	17.23	2,846	12.33	174	22.11	353	17.98	6,669	14.84
40 - 44	3,233	16.90	2,415	10.47	139	17.66	262	13.35	6,049	13.46
45 - 49	2,255	11.79	1,319	5.72	88	11.18	130	6.62	3,792	8.44
50 - 54	1,452	7.59	680	2.95	51	6.48	60	3.06	2,243	4.99
55 - 59	755	3.95	265	1.15	29	3.68	23	1.17	1,072	2.38
60 - 64	393	2.05	124	0.54	12	1.52	8	0.41	537	1.19
65 - 69	206	1.08	74	0.32	7	0.89	3	0.15	290	0.65
70 - 74	136	0.71	46	0.20	2	0.25	3	0.15	187	0.42
75 - 79	43	0.22	16	0.07	1	0.13	0	0.00	60	0.13
80 AND OVER	22	0.12	7	0.03	2	0.25	0	0.00	31	0.07
TOTAL	19,127	100.00	23,075	100.00	787	100.00	1,963	100.00	44,952	100.00
Missing=10										
MEAN	38.94		31.31		38.77		33.37		34.78	
MEDIAN	38.00		29.00		37.00		33.00		33.00	
50 AND OVER	3,007	15.72	1,212	5.25	104	13.21	97	4.94	4,420	9.83
18 AND OVER	19,127	100.00	22,998	99.67	787	100.00	1,962	99.95	44,874	99.83

NUMBER OF INCARCERATED OFFENDERS BY AGE
ON JULY 1, 2001

INMATE AGE	PRE-SB2 MALE		POST-SB2 MALE		PRE-SB2 FEMALE		POST-SB2 FEMALE		AGE	PERCENT
	N	%	N	%	N	%	N	%	TOTAL	OF TOTAL
15	0	0.00	0	0.00	0	0.00	1	0.05	1	0.00
16	0	0.00	16	0.07	0	0.00	0	0.00	16	0.04
17	0	0.00	61	0.26	0	0.00	0	0.00	61	0.14
18	0	0.00	226	0.98	0	0.00	6	0.31	232	0.52
19	0	0.00	726	3.15	0	0.00	37	1.88	763	1.70
20	8	0.04	1,199	5.20	0	0.00	67	3.41	1,274	2.83
21	62	0.32	1,485	6.44	2	0.25	70	3.57	1,619	3.60
22	120	0.63	1,498	6.49	3	0.38	88	4.48	1,709	3.80
23	273	1.43	1,308	5.67	6	0.76	65	3.31	1,652	3.68
24	477	2.49	1,077	4.67	13	1.65	70	3.57	1,637	3.64
25	542	2.83	1,017	4.41	13	1.65	70	3.57	1,642	3.65
26	621	3.25	883	3.83	24	3.05	63	3.21	1,591	3.54
27	610	3.19	850	3.68	19	2.41	50	2.55	1,529	3.40
28	678	3.54	767	3.32	30	3.81	60	3.06	1,535	3.41
29	712	3.72	719	3.12	34	4.32	83	4.23	1,548	3.44
30	740	3.87	804	3.48	23	2.92	85	4.33	1,652	3.68
31	688	3.60	749	3.25	27	3.43	72	3.67	1,536	3.42
32	631	3.30	629	2.73	22	2.80	65	3.31	1,347	3.00
33	564	2.95	655	2.84	36	4.57	80	4.08	1,335	2.97
34	610	3.19	614	2.66	30	3.81	89	4.53	1,343	2.99
35	634	3.31	562	2.44	41	5.21	71	3.62	1,308	2.91
36	663	3.47	621	2.69	42	5.34	59	3.01	1,385	3.08
37	665	3.48	584	2.53	30	3.81	76	3.87	1,355	3.01
38	664	3.47	526	2.28	36	4.57	84	4.28	1,310	2.91
39	670	3.50	553	2.40	25	3.18	63	3.21	1,311	2.92
40	670	3.50	572	2.48	29	3.68	65	3.31	1,336	2.97
41	663	3.47	537	2.33	32	4.07	58	2.95	1,290	2.87
42	664	3.47	477	2.07	34	4.32	43	2.19	1,218	2.71
43	632	3.30	432	1.87	26	3.30	56	2.85	1,146	2.55
44	604	3.16	397	1.72	18	2.29	40	2.04	1,059	2.36
45	549	2.87	341	1.48	26	3.30	34	1.73	950	2.11
46	487	2.55	306	1.33	16	2.03	34	1.73	843	1.88
47	469	2.45	248	1.07	19	2.41	22	1.12	758	1.69
48	409	2.14	218	0.94	12	1.52	23	1.17	662	1.47
49	341	1.78	206	0.89	15	1.91	17	0.87	579	1.29
50	338	1.77	168	0.73	10	1.27	13	0.66	529	1.18
51	328	1.71	166	0.72	11	1.40	15	0.76	520	1.16
52	301	1.57	119	0.52	12	1.52	12	0.61	444	0.99
53	239	1.25	115	0.50	9	1.14	8	0.41	371	0.83
54	246	1.29	112	0.49	9	1.14	12	0.61	379	0.84
55	196	1.02	68	0.29	3	0.38	6	0.31	273	0.61
56	167	0.87	68	0.29	6	0.76	6	0.31	247	0.55
57	152	0.79	49	0.21	6	0.76	4	0.20	211	0.47
58	138	0.72	47	0.20	5	0.64	5	0.25	195	0.43
59	102	0.53	33	0.14	9	1.14	2	0.10	146	0.32
60	95	0.50	34	0.15	4	0.51	2	0.10	135	0.30
61	94	0.49	28	0.12	2	0.25	2	0.10	126	0.28
62	73	0.38	21	0.09	3	0.38	2	0.10	99	0.22
63	65	0.34	26	0.11	1	0.13	0	0.00	92	0.20
64	66	0.35	15	0.07	2	0.25	2	0.10	85	0.19
65	55	0.29	13	0.06	3	0.38	2	0.10	73	0.16
66	52	0.27	19	0.08	2	0.25	0	0.00	73	0.16
67	38	0.20	12	0.05	0	0.00	1	0.05	51	0.11
68	32	2.00	17	0.07	1	0.13	0	0.00	50	0.11
69	29	0.15	13	0.06	1	0.13	0	0.00	43	0.10
70	27	0.14	15	0.07	0	0.00	1	0.05	43	0.10
71 AND OVER	174	0.91	54	0.23	5	0.64	2	0.10	235	0.52
TOTAL	19,127	100.00	23,075	100.00	787	100.00	1,963	100.00	44,952	100.00
Missing=10										
MEAN	38.94		31.31		38.77		33.37		34.78	
MEDIAN	38.00		29.00		37.00		33.00		33.00	

SOURCE: BUREAU OF RESEARCH/OFFICE OF POLICY

NUMBER OF INCARCERATED SENATE BILL 2* (SB2) OFFENDERS, BY FELONY LEVEL OF MOST SERIOUS CONVICTION OFFENSE, GENDER AND LENGTH OF AGGREGATE SENTENCE, ON JULY 1, 2001												
FELONY/SENTENCE CATEGORY	MALE		MINIMUM, AVERAGE AND MAXIMUM SENTENCE TERM (IN MONTHS)*			FEMALE		MINIMUM, AVERAGE AND MAXIMUM SENTENCE TERM (IN MONTHS)*			TOTAL	
	N	%	MIN	AVG	MAX	N	%	MIN	AVG	MAX	N	%
DEATH	29	0.13	NA	NA	NA	0	0.00	NA	NA	NA	29	0.12
LIFE	720	3.12	NA	NA	NA	41	2.09	NA	NA	NA	761	3.04
FIRST	4,878	21.14	36.00	101.31	1,128.00	246	12.53	36.00	81.79	552.00	5,124	20.46
SECOND	5,068	21.96	24.00	57.48	708.00	331	16.86	24.00	44.98	228.00	5,399	21.56
THIRD	4,958	21.49	12.00	42.19	336.00	404	20.58	12.00	36.64	300.00	5,362	21.42
FOURTH	3,457	14.98	6.00	24.13	330.00	292	14.88	6.00	19.31	117.00	3,749	14.97
FIFTH	3,965	17.18	6.00	20.14	462.00	649	33.06	6.00	14.30	216.00	4,614	18.43
TOTAL SENATE BILL 2	23,075	100.00				1,963	100.00				25,038	100.00
PCT. OF TOTAL INCARCERATED		51.32					4.37					55.69

* INCLUDES 'HYBRID' COMMITMENTS WITH BOTH PRE-SB2 AND SB2 OFFENSES AND SENTENCE STRUCTURE. BASED ON AGGREGATE MINIMUM TERMS FOR CASES WITH COMBINED INDETERMINATE SENTENCES.

NUMBER OF INCARCERATED PRE-SB2 OFFENDERS, BY FELONY LEVEL OF MOST SERIOUS CONVICTION OFFENSE, GENDER AND LENGTH OF AGGREGATE SENTENCE, ON JULY 1, 2001												
FELONY/SENTENCE CATEGORY	MALE		MINIMUM, AVERAGE AND MAXIMUM SENTENCE TERM (IN MONTHS)*			FEMALE		MINIMUM, AVERAGE AND MAXIMUM SENTENCE TERM (IN MONTHS)*			TOTAL	
	N	%	MIN	AVG	MAX	N	%	MIN	AVG	MAX	N	%
DEATH	171	0.89	NA	NA	NA	0	0.00	NA	NA	NA	171	0.86
LIFE	3,636	19.00	NA	NA	NA	183	23.25	NA	NA	NA	3,819	19.17
FIRST	8,678	45.35	12.00	131.84	3,384.00	281	35.71	48.00	102.08	252.00	8,959	44.97
SECOND	4,503	23.53	12.00	72.98	708.00	177	22.49	24.00	59.52	288.00	4,680	23.49
THIRD INDETERMINATE	1,251	6.54	12.00	52.87	396.00	66	8.39	24.00	43.88	180.00	1,317	6.61
THIRD DETERMINATE	351	1.83	12.00	71.00	366.00	26	3.30	6.00	50.42	144.00	377	1.89
FOURTH INDETERMINATE	260	1.36	6.00	47.86	360.00	13	1.65	12.00	34.15	108.00	273	1.37
FOURTH DETERMINATE	287	1.50	6.00	49.09	258.00	41	5.21	6.00	29.83	180.00	328	1.65
TOTAL PRE-SB2	19,137	100.00				787	100.00				19,924	100.00
PCT. OF TOTAL INCARCERATED		42.56					1.75					44.31

* FOR INDEFINITE SENTENCE TERMS, THE MINIMUM, AVERAGE AND MAXIMUM VALUES REFER TO THE DISTRIBUTION OF THE AGGREGATE MINIMUM SENTENCE. UNCONVENTIONAL MINIMUM TERMS WERE VERIFIED THROUGH PSI'S.

Figure 3. Distribution of Felony Categories for all Incarcerated Offenders (N =44,962)

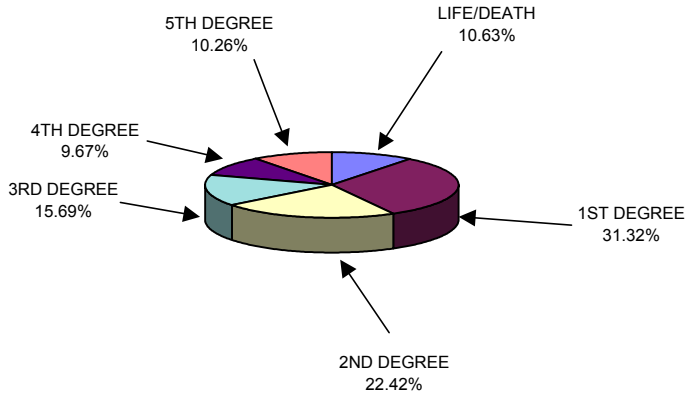

Figure 4. Hybrid Status for all SB2 Incarcerated Offenders (N = 25,038)

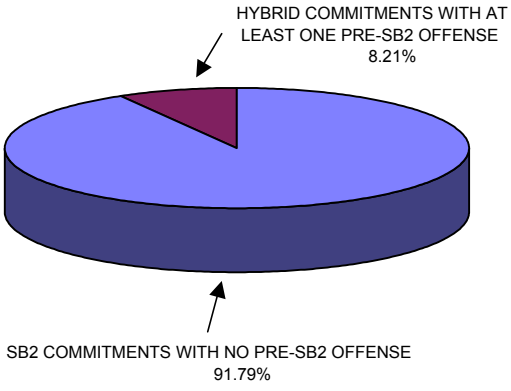

NUMBER OF INCARCERATED OFFENDERS BY MOST SERIOUS COMMITMENT OFFENSE
ON JULY 1, 2001

MOST SERIOUS OFFENSE*	PRE-SB2 MALE	POST-SB2 MALE	PRE-SB2 FEMALE	POST-SB2 FEMALE	DEPT. TOTAL	% OF TOTAL
CRIMES AGAINST PERSONS (EXCLUDING SEX OFFENSES)	**11,017**	**8,984**	**575**	**672**	**21,248**	**47.26**
ABDUCTION (INCLUDES CHILD STEALING)	121	141	3	3	268	.60
ATTEMPTED ABDUCTION	4	20	0	1	25	.06
AGGRAVATED ARSON	152	142	18	36	348	.77
ATTEMPTED AGGRAVATED ARSON	35	26	5	3	69	.15
AGGRAVATED ASSAULT	86	297	9	29	421	.94
AGGRAVATED MENACING	0	13	0	0	13	.03
AGGRAVATED MURDER	1,879	300	79	18	2,276	5.06
ATTEMPTED AGGRAVATED MURDER	66	40	13	5	124	.28
AGGRAVATED RIOT	1	3	0	1	5	.01
AGGRAVATED ROBBERY	2,097	1,808	26	82	4,013	8.93
ATTEMPTED AGGRAVATED ROBBERY	66	78	5	7	156	.35
AGGRAVATED VEHICULAR ASSAULT	11	85	1	7	104	.23
AGGRAVATED VEHICULAR HOMICIDE	114	152	6	17	289	.64
ASSAULT	7	250	1	19	277	.62
CHILD ENDANGERMENT	52	149	21	58	280	.62
DOMESTIC VIOLENCE	23	313	0	5	341	.76
ETHNIC INTIMIDATION	0	1	0	0	1	.00
EXTORTION	3	12	1	2	18	.04
FELONIOUS ASSAULT	1527	1,671	69	91	3,358	7.47
ATTEMPTED FELONIOUS ASSAULT	122	279	12	20	433	.96
INVOLUNTARY MANSLAUGHTER	783	393	91	55	1,322	2.94
KIDNAPPING	451	239	10	15	715	1.59
MURDER	1,480	306	87	21	1,894	4.21
ATTEMPTED MURDER	164	179	9	10	362	.81
NONSUPPORT OF DEPENDENTS	45	151	0	2	198	.44
PATIENT ABUSE/NEGLECT	3	0	0	0	3	.01
ROBBERY	1,059	1,731	44	138	2,972	6.61
ATTEMPTED ROBBERY	176	81	9	10	276	.61
VOLUNTARY MANSLAUGHTER	490	124	56	17	687	1.53
SEX OFFENSES**	**4,906**	**2,690**	**62**	**40**	**7,698**	**17.12**
COMPELLING PROSTITUTION	2	6	1	0	9	.02
CORRUPTION OF A MINOR	41	213	1	9	264	.59
ATTEMPTED CORRUPTION OF A MINOR	2	13	0	0	15	.03
DISSEMINATING MATTER HARMFUL TO JUVENILES	0	5	0	0	5	.01
FELONIOUS SEXUAL PENETRATION	300	7	9	0	316	.70
ATTEMPTED FELONIOUS SEXUAL PENETRATION	108	0	3	0	111	.25
GROSS SEXUAL IMPOSITION	217	622	0	7	846	1.88
PANDERING OBSCENITY	33	80	2	2	117	.26
PROMOTING PROSTITUTION	1	1	0	1	3	.01
RAPE	3,286	1,167	36	10	4,499	10.01
ATTEMPTED RAPE	763	213	5	2	983	2.19
SEXUAL BATTERY	152	358	5	6	521	1.16
SODOMY	1	0	0	0	1	.00
SOLICITING	0	5	0	3	8	.02
BURGLARY OFFENSES	**2,009**	**2,785**	**47**	**154**	**4,995**	**11.11**
AGGRAVATED BURGLARY	1,214	498	30	16	1,758	3.91
ATTEMPTED AGGRAVATED BURGLARY	63	33	3	1	100	.22
BURGLARY (INCLUDES ATTEMPTS)	732	2,254	14	137	3,137	6.98

* FOR CRIMES AGAINST PERSONS, SEX OFFENSES AND AGGRAVATED BURGLARY, ATTEMPTED OFFENSES ARE REPORTED SEPARATELY. FOR OTHER CRIMES, ATTEMPTED OFFENSES ARE INCLUDED IN THE PRIMARY CATEGORIES.
** 'FAILURE TO REGISTER AS A SEX OFFENDER', 'DUTY TO REGISTER' AND ' FAILURE TO VERIFY ADDRESS' ARE LISTED UNDER OFFENSES AGAINST JUSTICE/PUBLIC ADMINISTRATION.

NUMBER OF INCARCERATED OFFENDERS BY MOST SERIOUS COMMITMENT OFFENSE
ON JULY 1, 2001
(continued)

MOST SERIOUS OFFENSE	PRE-SB2 MALE	POST-SB2 MALE	PRE-SB2 FEMALE	POST-SB2 FEMALE	DEPT. TOTAL	% OF TOTAL
MISCELLANEOUS PROPERTY OFFENSES	**376**	**1,884**	**42**	**286**	**2,588**	**5.76**
ARSON	41	32	4	6	83	.18
BREAKING AND ENTERING	41	326	0	10	377	.84
DISRUPTING PUBLIC SERVICES	0	18	0	0	18	.04
RECEIVING STOLEN PROPERTY	73	652	4	68	797	1.77
SAFECRACKING	5	38	0	2	45	.10
TAMPERING WITH COIN MACHINE	1	4	0	0	5	.01
THEFT	207	767	34	197	1,205	2.68
UNAUTHORIZED USE OF PROPERTY	0	2	0	1	3	.01
UNAUTHORIZED USE OF VEHICLE	3	10	0	2	15	.03
VANDALISM	5	35	0	0	40	.09
DRUG OFFENSES	**618**	**4,564**	**39**	**529**	**5,750**	**12.79**
ABUSING HARMFUL INTOXICANTS	0	2	0	2	4	.01
CORRUPTION OF ANOTHER WITH DRUGS	11	33	2	6	52	.12
DECEPTION TO OBTAIN DRUGS	2	21	3	21	47	.10
DRUG POSSESSION (FORMERLY ABUSE)	74	2,946	4	351	3,375	7.51
DRUG PARAPHERNALIA	0	3	0	1	4	.01
FUNDING OF DRUG OR MARIJUANA TRAFFICKING	0	3	0	0	3	.01
ILLEGAL PROCESSING OF DRUG DOCUMENTS	2	26	2	7	37	.08
ILLEGAL MANUFACTURING OF DRUGS	0	43	0	8	51	.11
PERMITTING DRUG ABUSE	0	5	0	2	7	.02
PREPARATION OF DRUG FOR SALE	0	213	0	11	224	.50
SALE OF COUNTERFEIT DRUGS	5	19	0	0	24	.05
TRAFFICKING IN DRUGS	524	1,250	28	120	1,922	4.27
MOTOR VEHICLE OFFENSES	**1**	**100**	**0**	**3**	**104**	**.23**
DRIVING UNDER THE INFLUENCE OF ALCOHOL/DRUGS	0	94	0	3	97	.22
FAILURE TO EXCHANGE INFORMATION AFTER AN ACCIDENT	0	3	0	0	3	.01
ILLEGAL POSSESSION OF MOTOR VEHICLE KEY	1	0	0	0	1	.00
MOTOR VEHICLE TITLE OFFENSE	0	1	0	0	1	.00
TAMPERING WITH VEHICLE/PART I.D. NUMBER OR ODOMETER	0	2	0	0	2	.00
FRAUD OFFENSES	**44**	**286**	**15**	**134**	**479**	**1.07**
CERTIFICATE FRAUD	1	0	0	0	1	.00
FORGERY	20	222	11	114	367	.82
ILLEGAL USE OF FOOD STAMPS	0	1	0	2	3	.01
INSURANCE FRAUD	1	2	0	0	3	.01
MISUSE OF CREDIT CARD	4	26	0	9	39	.09
MONEY LAUNDERING	0	5	0	2	7	.02
PASSING BAD CHECKS	17	27	2	6	52	.12
SECURITIES FRAUD	0	0	1	0	1	.00
SECURE WRITINGS BY DECEPTION	1	0	0	0	1	.00
TRADEMARK COUNTERFEITING	0	2	0	0	2	.00
WORKERS COMPENSATION FRAUD	0	1	1	1	3	.01
FIREARM OFFENSES	**105**	**568**	**5**	**29**	**707**	**1.57**
CARRYING CONCEALED WEAPON	46	195	1	6	248	.55
ENGAGING IN CORRUPT ACTIVITY	30	128	4	19	181	.40
FIREARMS SPECIFICATION IN INDICTMENT	0	4	0	0	4	.01
HAVING WEAPON WHILE UNDER DISABILITY	21	111	0	2	134	.30
IMPROPER HANDLING/DISCHARGE OF FIREARM	7	87	0	2	96	.21
POSSESSION OF CRIMINAL TOOLS	0	28	0	0	28	.06
UNLAWFUL POSSESSION OF FIREARM/EXPLOSIVES	1	14	0	0	15	.03
UNLAWFUL TRANSACTION IN WEAPONS	0	1	0	0	1	.00
OFFENSES AGAINST JUSTICE/PUBLIC ADMINISTRATION	**58**	**1,209**	**2**	**115**	**1,384**	**3.08**
BRIBERY	1	5	0	0	6	.01
ESCAPE/AIDING ESCAPE	16	405	0	31	452	1.01
FAILURE TO APPEAR	7	57	1	6	71	.16
FAILURE TO NOTIFY POLICE OF ADDRESS CHANGE (SEX OFFENDER)	0	15	0	0	15	.03
FAILURE TO REGISTER AS A SEX OFFENDER	0	4	0	0	4	.01
FAILURE TO VERIFY CURRENT ADDRESS (SEX OFFENDER)	0	6	0	0	6	.01
FALSIFICATION	1	3	0	0	4	.01
HARASSMENT BY INMATE	0	9	0	2	11	.02
INCITING TO VIOLENCE	2	3	0	0	5	.01
ILLEGAL WEAPONS/DRUGS CONVEYANCE/CORRECTIONAL FACILITY	0	15	0	6	21	.05
IMPERSONATING PEACE OFFICER	0	2	0	0	2	.00

NUMBER OF INCARCERATED OFFENDERS BY MOST SERIOUS COMMITMENT OFFENSE
ON JULY 1, 2001
(continued)

MOST SERIOUS OFFENSE	PRE-SB2 MALE	POST-SB2 MALE	PRE-SB2 FEMALE	POST-SB2 FEMALE	DEPT. TOTAL	% OF TOTAL
OFFENSES AGAINST JUSTICE/PUBLIC ADMINISTRATION - CONT'D						
INTERFERENCE WITH CUSTODY	0	2	0	0	2	.00
INTIMIDATION	7	25	0	2	34	.08
INTIMIDATION OF CRIME VICTIM OR WITNESS, OR ATTORNEY	2	54	0	1	57	.13
OBSTRUCTING OFFICIAL BUSINESS	1	9	0	0	10	.02
OBSTRUCTING JUSTICE	0	20	0	7	27	.06
PARTICIPATING IN CRIMINAL GANG	0	10	0	0	10	.02
RESISTING ARREST/FAILURE TO COMPLY WITH PEACE OFFICER	7	372	0	22	401	.89
RETALIATION	0	19	0	1	20	.04
SHAM LEGAL PROCESS	0	1	0	0	1	.00
TAKING THE IDENTITY OF ANOTHER	0	9	0	4	13	.03
TAMPERING WITH EVIDENCE	9	89	0	21	119	.26
TAMPERING WITH RECORDS	0	29	0	6	35	.08
THEFT IN OFFICE	1	3	1	2	7	.02
TELEPHONE HARASSMENT	3	8	0	0	11	.02
UNAPPROVED DRUG INVOLVING LIVESTOCK	0	1	0	0	1	.00
VIOLATION OF OWN RECOGNIZANCE	1	23	0	4	28	.06
VIOLATION OF PROTECTION ORDER	0	11	0	0	11	.02
OTHER FELONY OFFENSES	**3**	**5**	**0**	**1**	**9**	**.02**
ATTEMPT/CONSPIRACY	1	0	0	0	1	.00
FAILURE TO CONFINE A VICIOUS DOG	0	1	0	0	1	.00
FALSE REPORT OF CONTAMINATION	0	1	0	0	1	.00
HINDERING AN INSPECTION	0	1	0	0	1	.00
ILLEGAL STORAGE OF HAZARDOUS WASTE	0	1	0	0	1	.00
ILLEGAL WHOLESALE DISTRIBUTION OF DRUGS	0	0	0	1	1	.00
INDUCE ILLEGAL VOTING	0	1	0	0	1	.00
VIOLATION OF OPEN BURNING ORDINANCE	2	0	0	0	2	.00
TOTAL FELONY OFFENSES	**19,137**	**23,075**	**787**	**1,963**	**44,962**	**100.00**
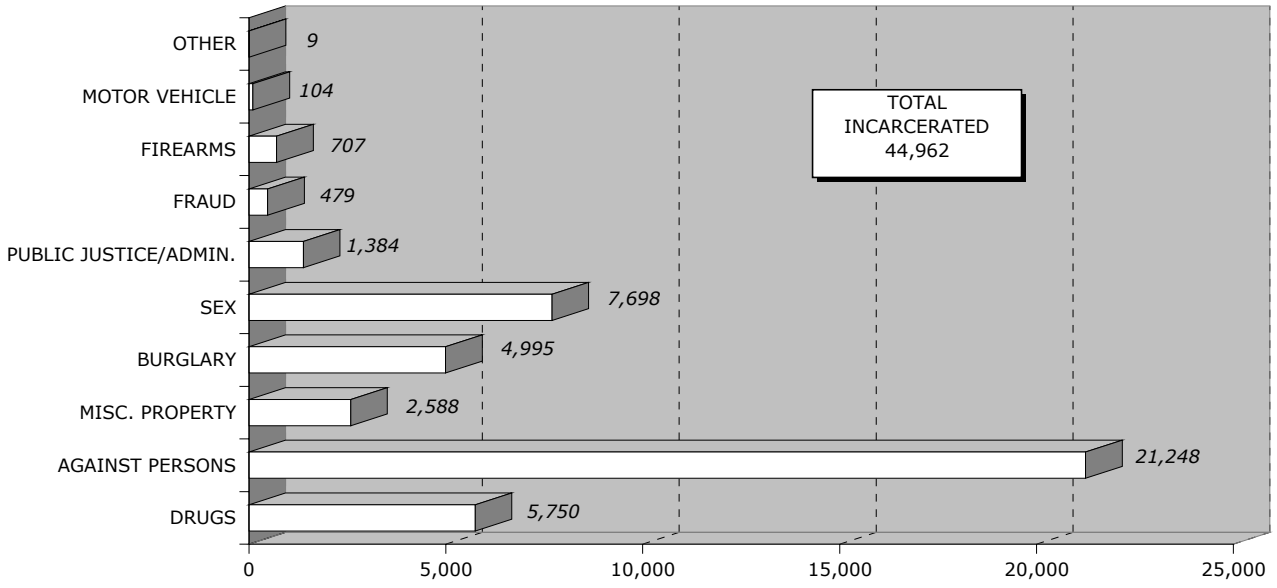
Figure 3. Combined SB2 and Pre-SB2 Commitments by Offense Category